B-]-A Product Information

111001 01

Tini-Q-G[®] Connector Series Tini-Q-G[®] Cord & Panel Style Series



Materials

Housing: Plugs and Male Receptacles — Copper alloy, nickel-plated; Female Receptacles — Die-cast zinc, nickel-plated Black Tini-Q-G® Housing: Copper alloy, black chrome-plated Pin and Socket Contacts: Copper alloy, silver-plated Flex Relief: Molded black thermoplastic elastomer Latch Button: Molded black thermoplastic Release Lever and Mounting Washer: Steel, nickel-plated Standoff/Ground Terminal and

Cable Clamp: Steel, electrotinned Inserts and Insulating Spacer:

Molded, high strength thermoplastic Latch (Female): Copper alloy,

- nickel-plated
- Mounting Nut: Copper alloy, nickel-plated

Ordering Information

Part Number	Style	Finish	Pins/ Contacts	Notes
TA*F, TA*M	Cord	Nickel	Silver	Available in 3 - 6 pins or contacts
TA*FL, TA*ML	Cord	Nickel	Silver	Accommodates large cable, available in 3 - 8 pins or contacts
TA*FB, TA*MB	Cord	Black	Silver	Available in 3 - 6 pins or contacts
TB*M	Panel	Nickel	Silver	Male, round flange, threaded, available in 3 - 8 pins or contacts
TB*MB	Panel	Black	Silver	Male, round flange, threaded, available in 3 - 8 pins or contacts
TY*F	Panel	Nickel	Silver	Female, rectangle flange, available in 3 - 5 pins or contacts

The Tini-QG Series is a miniature version of the standard QG Series. These "mini-XLR's" come in a wide variety of configurations. The standard TA Series cord plugs are available in 3-6 pins or contacts. The L versions, with their larger strain reliefs, are available in 3-8 pins or contacts. The TB and TY Series are panel mount connectors. The TB Series is a male connector, featuring a round panel cut-out and 3-8 pins. The TY Series is a female connector, featuring a rectangular housing and 3-5 contacts. The TA and TB Series are available with a black finish. Gold-plated contacts are available on all series. Contact the factory for details.

Specifications

Electrical

- Contact Resistance: .010 ohms maximum after life (and after salt spray)
- Current Rating (Carry Only): 5A, 125 VAC (4A, 125 VAC on 5 circuit) based on 30°C maximum Insulation Resistance: 510,000 megohms minimum @ 500 VDC (initial); 10,000 megohms minimum (after humidity test) Dielectric Strength: 1,000V (rms)

Mechanical

- Life: 5,000 operations minimum Solderability Standard: Meets EIA RS-186-9E
- Mechanical Shock: Meets Mil-Std-202, method 213B
- Vibration: Meets Mil-Std-202, method 201A
- Wire Size: #22 wire gauge solid; #24 wire gauge stranded

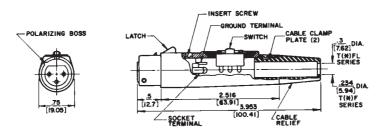
Environmental

Thermal Range: -55°C to +85°C Humidity: Meets Mil-Std-202, method 106D Thermal Shock: Meets Mil-Std-202, method 107D Salt Spray: Meets Mil-Std-202, method 101

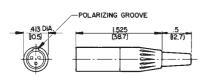


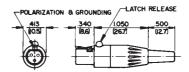
111001 02

Connector Dimension Drawings Q-G[®] Audio - T Series

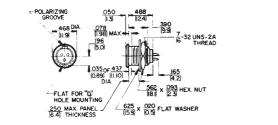


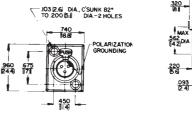
TA*F

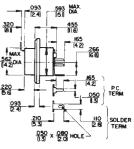




TY*F







Inch DIMENSIONS ARE FOR REFERENCE ONLY (mm)

www.BiaGmbH.com

www.BiaOnline.com

Further items on request. Dimensions mm. Subject to change without notice.

